

Oracle Operator Access Control for Exadata Cloud@Customer

A Privileged Access Management Service for Exadata Cloud@Customer

Apr 2, 2024, Version 3.08 Copyright © 2024, Oracle and/or its affiliates

Purpose statement

This document provides an overview of features and enhancements included in the Operator Access Control (OpCtl)¹ service. It is intended solely to help you assess the business benefits of using the OpCtl feature and to plan your I.T. projects.

Disclaimer

This document in any form, software or printed matter, contains proprietary information that is the exclusive property of Oracle. Your access to and use of this confidential material is subject to the terms and conditions of your Oracle software license and service agreement, which has been executed and with which you agree to comply. This document and information contained herein may not be disclosed, copied, reproduced or distributed to anyone outside Oracle without prior written consent of Oracle. This document is not part of your license agreement nor can it be incorporated into any contractual agreement with Oracle or its subsidiaries or affiliates.

This document is for informational purposes only and is intended solely to assist you in planning for the implementation and upgrade of the product features described. It is not a commitment to deliver any material, code, or functionality, and should not be relied upon in making purchasing decisions. The development, release, and timing of any features or functionality described in this document remains at the sole discretion of Oracle. Due to the nature of the product architecture, it may not be possible to safely include all features described in this document without risking significant destabilization of the code.



¹ https://docs.oracle.com/en-us/iaas/operator-access-control/index.html

² Business / Technical Brief / Oracle Operator Access Control for Exadata Cloud@Customer / Version 3.07 Copyright © 2024, Oracle and/or its affiliates / Public

Table of contents

Purpose statement					
Disclaimer					
Overview					
Introduction	7 8 8				
Service Scope					
Service Architecture					
Service Roles and Responsibilities	10				
mplications for Service Support and Availability					
Security and Access Controls	11				
Preventive Controls	11				
Access Controls to Infrastructure	11				
Access Controls within Infrastructure	12				
Detective Controls	30 31 31 31 33				
Responsive Controls					
Concept of Operations					
Operational Flow Block Diagram					
Access Approval Policies					
Customer Interfaces	33				
Customer Notification	34 35 36				
Customer Test and Validation of OpCtl Service Integration					
Oracle Cloud Ops Staffing Updates					
Exadata Infrastructure Software Updates					
Exception Workflows	37 37				
Oracle Access to Customer VM	37				
Recovery from OpCtl Software Failure	38				
Security Incident Reporting and Communication	39				
Summary	40				
List of images					
Figure 1: Gen 2 ExaC@C Network Architecture Overview	8				
Figure 2: Oracle Operator via ssh over temporary secure tunnel to					
temporary account deployed in chroot jail	9				
Figure 3: OpCtl Operational Flow	32				
List of tables					
Table 1: Control Plane Server Only Privileges	13				

Table 2: Diagnostics Action Privileges	16
Table 3: System Maintenance with Restart Privileges	20
Table 4: System Maintenance with Hypervisor Access Privileges	24
Table 5: Full System Access Privileges	30

Overview

Oracle Operator Access Control (OpCtl) is an Oracle Cloud Infrastructure (OCI) privileged access management (PAM) service that gives customers a technical mechanism to better control how Oracle staff can access their Exadata Cloud@Customer (ExaC@C) infrastructure to help customers meet common requirements in regulated industries. The description of controls in this paper is a summary of the Operator Access Control² product documentation, and intended to help customer security staff evaluate the OpCtl service as a potential compensating control to permit ExaC@C adoption.

ExaC@C requires the customer to accept the following service delivery requirements:

- Oracle chooses the staff that are authorized to connect to the ExaC@C infrastructure
- Oracle is the identity provider for the staff accessing the ExaC@C infrastructure
- Oracle staff authorized to access the ExaC@C infrastructure will use Oracle provided software and hardware to gain access to the infrastructure
- Oracle staff will perform software and hardware maintenance operations on the infrastructure, including maintenance that must be executed as the superuser (root) account
- Oracle staff will access hardware and software components necessary to perform diagnosis and resolution of hardware and software issues related to the ExaC@C deployment

OpCtl provides customers interfaces to perform the following:

- Control when and how much access Oracle staff have to ExaC@C infrastructure
- Observe and record Oracle operator commands and keystrokes Oracle staff execute on ExaC@C infrastructure
- Terminate Oracle operator connections at the customer's discretion

Customers must plan to ensure continuous monitoring (24x7x365) and response to Operator Access Control Access request events³ for Oracle to support the ExaC@C service. Customers should consider using the OCI Events⁴ and Notifications⁵ services to automate the process of notifying customer staff for the purposes of processing OpCtl Access Requests. See a Simple Guide to Managing OCI Alarms in ServiceNow⁶ for an example of how to do this with ServiceNow.

Customers may integrate OpCtl audit logs into 3rd party software products that are compatible with the OpCtl service. This includes sending OpCtl audit logs to a customer-specified syslog server⁷ and integrating the OCI Logging service with Splunk.⁸



² https://docs.oracle.com/en/cloud/paas/operator-access-control/exops/overview-of-operator-access-control.html#GUID-7CF13993-DB16-485A-A9FA-399E0049740B

³ https://docs.oracle.com/en-us/iaas/operator-access-control/doc/auditing-operator-access-control-lifecycle-events.html#GUID-1C819283-0660-4828-8E11-09D897211436

⁴ https://docs.oracle.com/en-us/iaas/Content/Events/Concepts/eventsoverview.htm

⁵ https://docs.oracle.com/en-us/iaas/Content/Events/Concepts/eventsoverview.htm

⁶ https://www.ateam-oracle.com/post/a-simple-guide-to-managing-oci-alarms-in-servicenow

 $^{^{7}}$ https://docs.oracle.com/en/cloud/paas/operator-access-control/exops/overview-of-operator-access-control.html#GUID-6526ADE1-C664-4600-A62B-5993EA25134E

⁸ https://docs.oracle.com/en/solutions/logs-stream-splunk/index.html

Business / Technical Brief / Oracle Operator Access Control for Exadata Cloud@Customer / Version 3.07 Copyright © 2024, Oracle and/or its affiliates / Public

Security staff evaluating OpCtl should also review the related documentation that describes additional controls in the ExaC@C and ADB-D on ExaC@C services and the Oracle Cloud Infrastructure control plane, including the following:

- Exadata Cloud@Customer Security Controls⁹
- Exadata Cloud@Customer Security Guide¹⁰
- Security Features in Autonomous Database¹¹
- Oracle Cloud Infrastructure Security Architecture¹²
- Oracle Cloud Infrastructure Security Guide¹³
- Oracle Software Security Assurance Policy¹⁴
- Oracle Incident Response Policy¹⁵
- Oracle Data Processing Agreement¹⁶
- Oracle Cloud Services Agreement¹⁷



⁹ https://www.oracle.com/a/ocom/docs/engineered-systems/exadata/exadata-cloud-at-customer-security-controls.pdf

¹⁰ https://docs.public.oneportal.content.oci.oraclecloud.com/en-us/iaas/exadata/doc/exacc-secguide.html

¹¹ https://docs.oracle.com/en-us/iaas/autonomous-database/doc/security-features-adb-d.html

¹² https://www.oracle.com/a/ocom/docs/oracle-cloud-infrastructure-security-architecture.pdf

¹³ https://docs.oracle.com/en-us/iaas/Content/Security/Concepts/security_guide.htm

¹⁴ https://www.oracle.com/corporate/security-practices/assurance/

¹⁵ https://www.oracle.com/corporate/security-practices/corporate/security-incident-response.html

¹⁶ https://www.oracle.com/a/ocom/docs/corporate/data-processing-agreement-062619.pdf

¹⁷ https://www.oracle.com/corporate/contracts/cloud-services/contracts.html#online

⁶ Business / Technical Brief / Oracle Operator Access Control for Exadata Cloud@Customer / Version 3.07 Copyright @ 2024, Oracle and/or its affiliates / Public

Introduction

Cloud computing is fundamentally different from traditional on-premises computing. In the traditional model, organizations are typically in full control of their technology infrastructure located on-premises (e.g., physical control of the hardware, full control over the technology stack in production). In the cloud, organizations must leverage resources and practices that are under the control of the cloud service provider. In effect, managing security and privacy in the cloud is a shared responsibility between the cloud customer and the cloud service provider.

In the Infrastructure as a Service (laaS) and Platform as a Service (PaaS) cloud models, the cloud service provider manages a subset of the system, such as the infrastructure (cloud provider tenancy), and the customer manages other parts of the system, such as virtual machines, applications, and databases (customer tenancy). Certain regulatory frameworks may require customers to be responsible and controlt the actions any person takes when accessing the system, including the actions by the cloud provider staff in the cloud provider tenancy. To help customers meet these requirements, Oracle customers can use Oracle Operator Access Control (OpCtl) with Exadata Cloud@Customer (ExaC@C) and Autonomous Database Dedicated (ADB-D) on ExaC@C.

OpCtl is an Oracle Cloud Infrastructure (OCI) privileged access management (PAM) service for Exadata Cloud@Customer (ExaC@C). OpCtl provides customers with software interfaces in the customer's tenancy to control and govern if, when, and how Oracle Cloud Operations (Cloud Ops) staff can access the Oracle managed infrastructure in the Oracle tenancy of the ExaC@C service. These controls are a standard part of the ExaC@C service and are available at no extra cost to Oracle customers.

OpCtl is designed for use cases where customers seek to gain the operational and financial value of a cloud implementation while meeting policy, legal, and regulatory requirements dictated to mission critical applications and highly regulated industries. For example, OpCtl is ideal for banking and financial services applications, energy utilities, and defense, and any other application where risk management is a key pillar of application success. Customers operating in these industries and interested in pursuing a cloud strategy must ensure that their chosen cloud provider has comprehensive support of these capabilities within their standardized service offering.

 $The \ OpCtl \ service \ provides \ segregation \ of \ duties \ where \ the \ customer \ authorizes \ access \ and \ Oracle \ performs \ work.$

OpCtl includes the following preventive security control features:

- Oracle staff access only when authorized by the customer and only for a specific Oracle work request
- Oracle staff access is limited to explicitly approved components related to a stated and specific work request
- Oracle staff access is temporary, and is automatically revoked after the authorized task is completed
- Customer control over when Oracle staff can access infrastructure
- Software control over privilege escalation by Oracle staff

OpCtl includes the following detective security control features:

- Customer notification when Oracle staff need to access infrastructure
- Individually identifiable audit logging of every command and keystroke executed by Oracle staff
- Customer security monitoring of all commands and keystrokes entered by Oracle staff
- Customer monitoring of hypervisor logs independent of Oracle operator access
- Oracle-supplied record of the Oracle staff identity to the customer when required for any command executed
- Oracle security staff monitoring of all Oracle Cloud Ops staff activities

OpCtl includes the following responsive security control features:

- Customer control to terminate Oracle staff access and all processes started by Oracle staff at any time
- Business / Technical Brief / Oracle Operator Access Control for Exadata Cloud@Customer / Version 3.07 Copyright © 2024, Oracle and/or its affiliates / Public



Oracle security staff control to terminate Oracle staff access and all processes started by Oracle staff at any time

Service Scope

OpCtl permits the customer to control Oracle human staff access to resources that Oracle staff are chartered to maintain, such as ExaC@C infrastructure and ADB-D on ExaC@C virtual machines. OpCtl does not permit the customer to control software automation access to the ExaC@C infrastructure or ADB-D on ExaC@C resources, or customer access to customer-controlled resources.

Service Architecture

Figure 1 describes the Gen 2 ExaC@C service delivery network architecture.

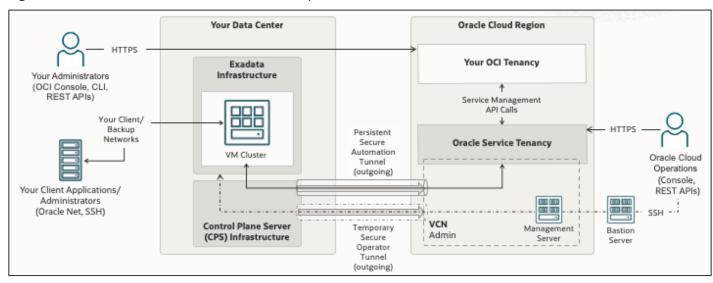


Figure 1: Gen 2 ExaC@C Network Architecture Overview

The following implementation details are relevant to the security model described in Figure 1:

- Customers authenticate to their tenancy with customer-controlled credentials via https protocol; OCI Identity and Access Management (IAM)¹⁸ Service governs customer authentication and access to their tenancy
- The customer's tenancy is secured by the OCI security architecture¹⁹
- The ExaC@C service is secured by the OCI security architecture and the additional software of the ExaC@C service²⁰
- Customers apply OpCtl management policies to their ExaC@C infrastructure resources to govern Oracle Cloud
 Ops access to their ExaC@C infrastructure; this process is secured and controlled by the OCI IAM policies²¹
- The local Control Plane Servers (CPS) installed in the ExaC@C rack maintain a persistent outbound secure tunnel (layer 7 websocket²²) secured by TLS 1.2 to an OCI Web Socket Service to support REST API command



¹⁸ https://docs.oracle.com/en-us/iaas/Content/Identity/Concepts/overview.htm

¹⁹ https://www.oracle.com/a/ocom/docs/oracle-cloud-infrastructure-security-architecture.pdf

²⁰ https://www.oracle.com/a/ocom/docs/engineered-systems/exadata/exadata-cloud-at-customer-security-controls.pdf

²¹ https://docs.oracle.com/en-us/iaas/operator-access-control/doc/policy-details.html

²² https://en.wikipedia.org/wiki/WebSocket

Business / Technical Brief / Oracle Operator Access Control for Exadata Cloud@Customer / Version 3.07 Copyright © 2024, Oracle and/or its affiliates / Public

transmission from the customer's tenancy and from the Oracle Admin Virtual Cloud Network (VCN) to the local CPS

- When the customer authorizes Oracle Cloud Ops to access the ExaC@C infrastructure, a REST API command is sent over the persistent secure tunnel to agents in the ExaC@C infrastructure, and then a temporary secure operator tunnel (layer 7 stunnel²³) is established from the infrastructure component outbound to a Secure Tunnel Service in OCI
- Oracle Cloud Ops staff use the temporary secure operator tunnel to establish an ssh connection where they
 authenticate as a named user from their Oracle managed device via hardware multi-factor authentication to the
 customer-authorized infrastructure component

Figure 2 details the major components in the OpCtl ssh access flow that occur after the customer has approved access and the OpCtl software has deployed the temporary credentials in the chroot jails on the infrastructure components.

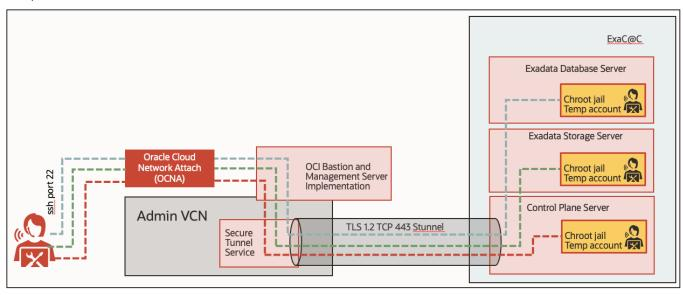


Figure 2: Oracle Operator via ssh over temporary secure tunnel to temporary account deployed in chroot jail

Oracle access to ExaC@C infrastructure includes the following controls implemented by Oracle:

- The Cloud Ops person must connect to the Oracle Cloud Network Attach (OCNA) using their hardware Yubikey (FIPS 140-2 level 3 hardware multi-factor authentication); the end user device is automatically scanned for the following after VPN authentication, and access is denied if the following scanning standards are not met:
 - Compliance with Oracle endpoint/device requirements such as virus scanning software standards²⁴
 - Compliance with Oracle geographic access control standards described by Oracle's Consensus Assessment Initiative Questionnaire (CAIQ)²⁵
 - Compliance with authorization requirements for role-based access²⁶



²³ https://en.wikipedia.org/wiki/Stunnel

²⁴ https://www.oracle.com/corporate/security-practices/corporate/laptop-mobile-devices.html

²⁵ https://www.oracle.com/a/ocom/docs/oci-corporate-caiq.pdf

²⁶ https://www.oracle.com/corporate/security-practices/corporate/access-control.html

Business / Technical Brief / **Oracle Operator Access Control** for Exadata Cloud@Customer / Version 3.07 Copyright © 2024, Oracle and/or its affiliates / Public

- The Cloud Ops person must be authorized to access to OCI Bastion and Management servers for the purposes of establishing an ssh connection to ExaC@C infrastructure
 - This access is controlled internally at Oracle by Oracle's corporate identity management (OIM) and the internal OCI permissions service
 - Access is tied to job code and implemented in a least-privileged access model, as described by Oracle Access Control²⁷ practices
- The Cloud Ops person uses their Oracle-issued laptop and Oracle-issued Yubikey to authenticate the ssh connection from their laptop to the ExaC@C infrastructure
- The Cloud Ops person must have the hardware Yubikey and know the passcode to the hardware Yubikey used to create the access request to authenticate to the temporary account

Service Roles and Responsibilities

The customer has the following responsibilities when controlling Oracle staff access with the OpCtl service:

- Create and apply policies that govern the rules by which a system can be accessed
- Configure notifications and logging per customer standards
- Monitor Oracle staff commands and keystrokes for security and audit purposes
- Revoke or deny access to infrastructure as business and security needs dictate
- Respond to OpCtl Access Requests in a timely manner²⁸

When a customer controls Oracle staff access with the OpCtl service, then Oracle

- Must issue an OpCtl Access Requests to the customer when Oracle staff need to access infrastructure controlled by OpCtl
- May only perform required work within the technical limits imposed by the OpCtl software
- Will associate an identifiable Oracle employee with any commands or keystrokes entered by an Oracle employee on any system managed by OpCtl

Implications for Service Support and Availability

In the case of pre-approved access for an OpCtl Policy, Oracle staff are permitted access to maintain the service and there are no additional exclusions beyond the standard exclusions of the service. In the case of explicit access approval, Oracle staff cannot access the service until the customer approves the Cloud Ops Access Request. If a customer revokes an Access Request while the request is being processed, then the maintenance action will not be completed.

Oracle Cloud Ops staff work to support the ExaC@C service availability and quality for customers. When customers implement OpCtl to govern Oracle Cloud Ops work, customers must take care to update customer business processes and technology to ensure timely response and approval for OpCtl access requests. If a customer can commit to responding to approve or reject an OpCtl Access Request in 15 minutes or less, then Oracle support operations can execute to maintain service quality and availability.

²⁸ Timely response to a Cloud Ops access request is required to maintain service quality and availability, and can be achieved by implementing a pre-approved policy; a 15-minute response time is sufficient for practical use cases; longer response times may lead to service outages



²⁷ https://www.oracle.com/corporate/security-practices/corporate/access-control.html

If a customer cannot commit to responding (approving or rejecting) an OpCtl Access Request in 15 minutes or less, then Oracle Cloud Ops execution efficiency will be degraded and the customer will be exposed to service quality and availablilty reductions. If a customer cannot commit to responding to an OpCtl Access Request in 15 minutes or less, then they should implement preapproval of OpCtl Access Requests.

OpCtl Access Request preapproval can be modified any time to meet changing business and risk management needs. For example, a service implemented for test and development can be managed with pre-approved policies, and when that system is moved to production the policies can be updated to require explicit human approval by select customer staff. OpCtl Access Request preapproval can also be scheduled to permit preapproved access during planned maintenance windows, such as ExaC@C infrastructure software updates, or to have explicit access request approval during sensitive time windows.

OpCtl Access Request preapproval can be configured and modifited for each privilege level (diagnostics, service update/restart, hypervisor, full) so customers can gain the efficiency of preapproval for access with low risk in the context of the specific system.

Security and Access Controls

OpCtl provides a number of preventive, detective, and responsive security controls.

- **Preventive** controls limit the scope of actions an Oracle Cloud Ops staff can take, such as if and when they can log into the infrastructure, how long they can access the infrastructure, the commands they can run, and the files and devices they can access.
- **Detective** controls show what Oracle Cloud Ops staff are doing and include the Oracle Linux audit service²⁹ reported commands they are executing and the keystrokes they are entering.
- **Responsive** controls stop Oracle Cloud Ops staff from performing further work and include termination of TCP connections and processes started by the Oracle Cloud Ops staff.

By applying these 3 types of controls, customers can govern access to the ExaC@C infrastructure or ADB-D virtual machines, prove the scope of work any person performed when accessing the infrastructure, and detect and terminate unauthorized access.

Preventive Controls

This section details the preventive controls OpCtl provides for customers to govern access to ExaC@C infrastructure.

Access Controls to Infrastructure

By default there is no account on the infrastructure that permits remote login when OpCtl is used to govern access to infrastructure. Because of this, customers must take care to monitor and respond to OpCtl access requests so that Oracle Cloud Ops can perform the work necessary to maintain service quality and availability. If customers deny Oracle Cloud Ops access requests, or do not respond to requests in a timely manner, OpCtl prevents Oracle Cloud Ops from accessing the service and service outages due to delayed maintenance may occur.

When a customer authorizes an OpCtl access, the OpCtl software orchestrates the deployment of a temporary credential to permit access to the target infrastructure by the Oracle Cloud Ops person who created the access request. The technical preventive control that prevents this credential from being used by another person is the Cloud Ops person's hardware Yubikey. This authentication control requires the person making the ssh connection to have the physical Yubikey used to make the access request and to know the passcode of the hardware Yubikey.



²⁹ https://docs.oracle.com/en/operating-systems/oracle-linux/7/security/securitylmplementingOracleLinuxSecurity.html#ol7-audit-sec

Access Controls within Infrastructure

After the Cloud Ops person is authorized and authenticated to access the ExaC@C infrastructure, an Oracle Linux chroot jail³⁰ governs the infrastructure the Cloud Ops person can access.

A chroot jail changes the apparent root directory for a running process and its children. It allows you to run a program with a root directory other than /. The program cannot see or access files outside the designated directory tree. Such an artificial root directory is called a chroot jail, and its purpose is to limit the directory access of a potential attacker. The chroot jail locks down a given process and any user ID that it is using so that all they see is the directory in which the process is running. To the process, it appears that the directory in which it is running is the root directory. Oracle Linux 7 chroot jails are documented in the Oracle Linux 7 Security Guide.³¹

The OpCtl implementation of chroot jails is called an OpCtl Action, and are described in the Enforcement of Actions in Operator Access Control³² product documentation. OpCtl Actions define the operations an operator can perform on ExaC@C infrastructure such as the Exadata Database Server Infrastructure (DomO), Exadata Storage Server (cell/cell server), and Control Plane Servers (CPS). OpCtl does not provide a method to deploy temporary accounts to access the customer VM (DomU) for the ExaC@C service. OpCtl can be used to control Oracle staff access to the ADB-D on ExaC@C virtual machine.

OpCtl Actions translate Oracle Linux permissions on the target ExaC@C system. The permissions are categorized into file system privileges, command execution privileges, and su or sudo privileges. The OpCtl Actions are categorized by the nature of the change that can be implemented by the operator on the ExaC@C system. OpCtl provides 5 types of Actions that control Oracle staff access:

- Control Plane Server Only, which is identified as INFRA_CPS_ONLY is intended to be used for dignostics and
 maintenance on the Control Plane Servers while preventing access beyond the Control Plane Servers, which
 includes preveting access to Exadata Database Servers, Exadata Storage Servers, managemet and storage
 networking switches, and Integrated Lights Out Management (ILOM) and serial ports on hardware components
- System Diagnostics, which is identified as INFRA_DIAG is intended to be used for read-only diagnosing of issues in the ExaC@C infrastructure layer when automated remote diagnosis is not sufficient for issue resolution
- System Maintenance with Restart Privileges, which is identified as INFRA_UPDATE_RESTART is intended to be used
 for operator access scenarios that require a system configuration change, or a restart of the system
- System Maintenance with Hypervisor access / VM Control Privileges, which is identified as INFRA_HYPERVISOR is intended to be used for diagnostics and maintenance scenarios where VM management on the Exadata Database Server is required
- Full System Access, which is identified as INFRA_FULL is to be used to offer the Oracle operator maximum
 flexibility to address complex or unusual situations, including diagnostics of kernel code, firmware, and hardware
 issues

³² https://docs.oracle.com/en/cloud/paas/operator-access-control/exops/overview-of-operator-access-control.html#GUID-B62E1B69-8B2F-4ACC-8454-65F5983D8E41



³⁰ https://docs.oracle.com/en/operating-systems/oracle-linux/7/security/security-lmplementingOracleLinuxSecurity.html#ol7-s3-syssec

³¹ https://docs.oracle.com/en/operating-systems/oracle-linux/7/security/ol7-implement-sec.html#ol7-s3-syssec

Operator Access Control Actions³³ product documentation details the implementations of the controls for each of the 5 types of Actions. A summary of each OpCtl Action is provided below.

OpCtl Action: Contol Plane Server Only

Control Plane Server Only³⁴, which is identified as INFRA_CPS_ONLY, is intended to be used for routine diagnosis and maintenance of the ExaC@C control plane functionality while preventing access to the data plane components of the ExaC@C service. INFRA_CPS_ONLY access prevents access to the root account and other privileged software accounts on the Control Plane Server to prevent access to or disruption of customer services, including customer VMs, customer databases, and customer network resources. INFRA_CPS_ONLY permits limited diagnostics, software updates, and restarts of the Control Plane Servers.

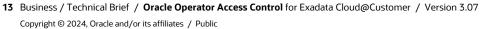
Table 1 details the chroot jail configuration that coverns access and privileges of the temporary account for the Control Plane Server Only Action.

Table 1: Control Plane Server Only Privileges

ACTION NAME	ACTION IDENTIFIER	OPERATOR PRIVILEGES
Control Plane Server (CPS) Only	INFRA_CPS_ONLY	Linux User Privilege: Non-root Can su to root: No chroot jail: Yes Can su into: None sudo user + command list: Limited to the list provided above Cell server privileges: No Host operating system (Dom0): No Network Privileges: No List of executable commands: These commands can be run directly from the Bash prompt. • Alias: • sudols • sudocp • sudocat • sudotail • sudohead • sudovi • sudorm

³³ https://docs.oracle.com/en/cloud/paas/operator-access-control/exops/overview-of-operator-access-control.html#GUID-533A688A-FC75-43A8-B7DF-6481D781C872

³⁴ https://docs.oracle.com/en-us/iaas/operator-access-control/doc/overview-of-operator-access-control.html#GUID-EBA5FE64-26E6-4709-8804-3E1B61123E7D





- systemctl
- reboot
- ifconfig
- Isof
- docker
- ipmitool
- dbmcli
- traceroute
- tcptraceroute
- journalctl
- exacloud
- du
- imageinfo
- imagehistory
- arping
- curl
- tcpdump
- crontab
- sundiag.sh
- sosreport
- ethtool

• Special commands supported:

- rootexec /root/alarm_detail.sh
- rootexec /root/alerthistory.sh
- rootexec /root/blackout.sh
- rootexec /root/quarantine_ack.sh
- rootexec /root/stateless_ack.sh
- rootexec /root/stateless_alert.sh
- rootexec /etc/keepalived/manual-switchover.sh

Directories and files with explicit Read and Write access:

- Read and Write:
 - /u01/
 - /opt/oci/exacc/



Read-Only:

- /var/log/
- /opt/oracle.cellos/
- /usr/local/nessus/results/
- /opt/nessus/var/nessus/logs/

Special Operator Access Control commands:

Cage commands to view or modify (read, read/write) files or directories mentioned above:

- sudols
- sudocp
- sudocat
- sudotail
- sudohead
- sudovi
- sudorm

Can su into: None

sudo user + command list: Limited to the list provided above

Cell server privileges: No

Host operating system (Dom0): No

Network Privileges: No

OpCtl Action: System Diagnostics

System Diagnostics,³⁵ which is identified as INFRA_DIAG, is intended to be used for diagnosing any issue in the ExaC@C infrastructure layer. In cases where Oracle Cloud Ops only has a need to perform diagnostics access, Oracle Cloud Ops will ask for INFRA_DIAG privileges. In cases where Oracle Cloud Ops knows there is a need for an action that cannot be performed with INFRA_DIAG, then Oracle Cloud Ops will ask for the necessary privileges, including INFRA_FULL. Cases that need INFRA_FULL for the purposes of diagnostics include diagnostics of Oracle Linux kernel functionality, such as device drivers, and hardware/firmware fault diagnosis.

• The diagnosis involves reading of logs, running diagnostics, and monitoring commands. This OpCtl Action is also intended to fix issues with diagnostics agents in the ExaC@C system. Fix involves restarting diagnostic daemons with potentially modified parameters.

Table 2 details the chroot jail configuration that governs access and privileges of the temporary account.

Note:

System Diagnostics Action poses no customer data exposure risks and low availability risks.



³⁵ https://docs.oracle.com/en/cloud/paas/operator-access-control/exops/overview-of-operator-access-control.html#GUID-D461D65B-CEC9-4720-9433-28BBC75F5CDE

¹⁵ Business / Technical Brief / Oracle Operator Access Control for Exadata Cloud@Customer / Version 3.07

- System Diagnostics Action allows:
 - The operator to use cat, grep, and so on to read log files of the operating system, infrastructure software, and cloud orchestration software.
 - The operator to run Oracle Linux diagnostics commands such as top and netstat.
 - The operator to run cellcli commands on Exadata Storage Servers to obtain diagnostic information.
 - The operator to access and manage the cloud orchestration infrastructure on the Control Plane Server with capability to restart all daemons on the Control Plane Server.

Table 2: Diagnostics Action Privileges		
ACTION NAME	ACTION IDENTIFIER	OPERATOR PRIVILEGES
System	INFRA_DIAG	Oracle Linux user privilege: Non-root.
Diagnostics		Can su to root: No
		chroot jail: Yes
		Can su into:
		Cell: cellmonitor
		Host: dbmmonitor
		Control Plane Server:
		• ecra
		 exawatcher
		• dbmsvc
		Execute as root:
		• cat
		• head
		• tail
		cp for files inside /var/log/*
		[CPS]: systemctl
		Cell Server Privileges: Act as cell monitor.
		Network Privileges : Can SSH into all hosts, cell servers, and Control Plane Servers. The user name is the same across all of these.
		List of executable commands:
		• Control Plane Server (Alias): These commands can be run directly from the Bash prompt.
		 systemctl
		• reboot
		• ifconfig

- Isof
- docker
- ipmitool
- dbmcli
- traceroute
- tcptraceroute
- journalctl
- exacloud
- du
- imageinfo
- imagehistory
- arping
- curl
- tcpdump
- crontab
- sundiag.sh
- sosreport
- ethtool
- **Cell server (Alias):** These commands can be run directly from the Bash prompt.
 - cellcli read-only commands
 - sundiag.sh
 - sosreport
 - Ispci
 - imageinfo
 - imagehistory
- **Host (Alias):** These commands can be run directly from the Bash prompt.
 - dbmcli read-only commands
 - sundiag.sh
 - sosreport
 - virsh only list options
 - xm only list options
 - docker



- podman
- imageinfo
- imagehistory

Directories and files with explicit Read and Write access:

- Control Plane Server:
 - Read and Write: /u01/
 - Read-Only:
 - /var/log/
 - /opt/oci/exacc/exacloud/log/
 - /opt/oracle.cellos/
 - /usr/local/nessus/results/
 - /opt/nessus/var/nessus/logs/
 - Special Operator Access Control commands: Cage commands to view or modify (read, read/write) files or directories mentioned above.
 - sudols
 - sudocp
 - sudocat
 - sudotail
 - sudohead
 - sudovi
 - sudorm
- Host:
 - Read and Write: None
 - Read-Only: /var/log/
 - Special Operator Access Control commands: Cage commands to view or modify (read, read/write) files or directories mentioned above.
 - sudols
 - sudocp
 - sudocat
 - sudotail
 - sudohead

The following directories are mapped in a read-write mode for the tools to run; however, Oracle operators are not granted direct access to them.



/var

/opt/oracle

Cell server:

• Read and Write: None

Read Only: /var/log/

 Special Operator Access Control commands: Cage commands to view or modify (read, read/write) files or directories mentioned above.

sudols

sudocp

sudocat

sudotail

sudohead

The following directories are mapped in a read-write mode for the tools to run; however, Oracle operators are not granted direct access to them.

/var

/opt/oracle

OpCtl Action: System Maintenance with Restart Privileges

System Maintenance with Restart Privileges,³⁶ which is identified as INFRA_UPDATE_RESTART, is intended to be used for operator access scenarios that require a system configuration change, or a restart of the system.

The INFRA_UPDATE_RESTART scenarios are typically for maintenance. However, there can be diagnostics scenarios where this action is also required. System configuration changes involve network configuration changes, hardware configuration changes, operating system configuration changes such as mounts, inodes, ulimits, or cloud orchestration software configuration changes. System restart entitles the Oracle operator to restart the operating system (Exadata Database Server, Exadata Storage Server), to restart specific sub-systems, such as the network, and to restart cell disks.

Table 3 details the chroot jail configuration that governs access and privileges of the temporary account.

Note:

- Be aware that System Maintenance with Restart Privileges Action can create significant service availability risk to the system. However, it does not expose any data to risk.
- System Maintenance with Restart Privileges action:
 - Permits the Oracle operator to perform system maintenance activities with root privileges. The operator cannot become root but can run maintenance commands as root.
 - Does not allow the operator to change the audit parameters or access the audit logs; however, the action allows the operator to take the whole ExaC@C system offline.

³⁶ https://docs.oracle.com/en/cloud/paas/operator-access-control/exops/overview-of-operator-access-control.html#GUID-F02B41E2-D939-4599-AA18-50168D12585D

ORACLE

- Allows the operators to change configuration of the operating system through permanent changes. For example, the Oracle operator is permitted to change /etc/ parameters.
- Permits the Oracle operator to start daemon processes, and to manage the cell disks using the cell admin privilege of cellcli on Exadata Storage Servers.
- Permits the Oracle operator to access the manage the cloud orchestration infrastructure on the Control Plane Server, with capability to restart all daemons on the Control Plane Server.

Inheritance: All privileges of System Diagnostics

Table 3: System Maintenance with Restart Privileges

ACTION NAME	ACTION IDENTIFIER	OPERATOR PRIVILEGES
System	INFRA_UPDATE_RESTART	Same as System Diagnostics privilege + the following:
Maintenance with Restart		Can su to root: No
Privileges		chroot jail: Yes
		Can su into:
		exawatcher
		• dbmsvc
		• dbmadmin
		dbmmonitor on the host
		Execute as root:
		restart
		• ip
		• ifconfig
		• lspci
		Cell server privileges: celladmin in cell server
		Network Privileges : Can SSH into all hosts, cell servers, and Control Plane Servers. The user name is the same across all of these layers
		List of executable commands:
		 Control Plane Server (Alias): These commands can be run directly from the Bash prompt.
		• systemctl
		• reboot
		• ifconfig
		• Isof
		• docker

- ipmitool
- dbmcli
- traceroute
- tcptraceroute
- journalctl
- exacloud
- du
- imageinfo
- imagehistory
- arping
- curl
- tcpdump
- crontab
- sundiag.sh
- sosreport
- ethtool
- **Cell server (Alias):** These commands can be run directly from the Bash prompt.
 - reboot
 - sundiag.sh
 - cellcli all commands
 - Ispci
 - imageinfo
 - imagehistory
 - ethtool
 - ipmitool
 - ipmitool_interactive (same as ipmitool, can be used when tty is required)
- Host (Alias): These commands can be run directly from the Bash prompt.
 - reboot
 - dbmcli all commands
 - sundiag.sh
 - virsh only list options



- xm only list options
- docker
- podman
- imageinfo
- imagehistory
- ethtool
- sosreport

Directories and files with explicit Read and Write access:

- Control Plane Server:
 - Read and Write: /u01/
 - Read-Only:
 - /var/log/
 - /opt/oci/exacc/exacloud/log/
 - /opt/oracle.cellos/
 - /usr/local/nessus/results/
 - /opt/nessus/var/nessus/logs/
 - Special Operator Access Control

commands: Cage commands to view or modify (read, read/write) files or directories mentioned above.

- sudols
- sudocp
- sudocat
- sudotail
- sudohead
- sudovi
- sudorm
- Host:
 - Read and Write: None
 - Read-Only: /var/log/
 - Special Operator Access Control commands: Cage commands to view or modify (read, read/write) files or directories mentioned above.
 - sudols



sudocp

sudocat

sudotail

sudohead

The following directories are mapped in a read-write mode for the tools to run; however, Oracle operators are not granted direct access to them.

/var

/opt/oracle

• /home/dbmadmin

Cell Server:

Read and Write: None

Read Only: /var/log/

 Special Operator Access Control commands: Cage commands to view or modify (read, read/write) files or directories mentioned above.

sudols

sudocp

sudocat

sudotail

sudohead

The following directories are mapped in a read-write mode for the tools to run; however, Oracle operators are not granted direct access to them.

/var

/opt/oracle

• /home/celladmin/

OpCtl Action: System Maintenance with Hypervisor Access

System Maintenance with Hypervisor Access,³⁷ which is identified as INFRA_HYPERVISOR, is intended to be used for diagnostics and maintenance scenarios where VM management on the Exadata Database Server is required.

System Maintenance with VM Control Privileges Action is intended to be used for diagnostics and maintenance scenarios where VM management on the Exadata Database Server is required. Any data on the customer VM is

³⁷ https://docs.oracle.com/en/cloud/paas/operator-access-control/exops/overview-of-operator-access-control.html#GUID-931033E2-23F6-4975-8B6D-39C4243C9596



treated as customer data. As VM management involves the ability to access the VM data, this action potentially exposes data risk. However, all customer data created in the ExaC@C database is encrypted with TDE and this action does not give any access to the TDE keys of the data stored in Exadata Storage Servers. VM management is required in cases where there are problems with the VM software infrastructure or where a VM configuration needs to be modified. Configuration involves the external aspect of the VMs such as the networks attached, disks attached, or resources (CPU, Memory) allocated. Table 4 details the chroot jail configuration that governs access and privileges of the temporary account.

Note:

- System Maintenance with VM Control Privileges action poses significant data risks and availability risks to the customer. The data risks are exposed due to the fact that the customer VM file systems are accessible through access of VM disks. The availability risks are exposed due to the fact that the VMs can be controlled by the operator.
- System Maintenance with VM Control Privileges Action:
 - Allows the operator to perform Xen/KVM management commands with root privileges. The operator cannot become root. This action is applicable only to the Exadata Database Server.
 - Inherits the privileges from the "System Maintenance with Restart Privileges" action.
 - Does not allow the operator to change operating system parameters of Exadata Database Servers or Exadata Storage Servers. However, this allows the operator to shut down the customer VM and significantly change the configuration of the customer VM.
 - Does not allow the operator to change the configuration of the Oracle Linux Audit service

Inheritance: All privileges of System Maintenance with Restart.

Table 4: System Maintenance with Hypervisor Access Privileges

ACTION NAME	ACTION IDENTIFIER	OPERATOR PRIVILEGES
System Maintenance with Data Access / VM Control Privileges	INFRA_HYPERVISOR	Same as "System Maintenance with Restart" privileges + the following: Oracle Linux user privilege: Non-root. Can su to root: No chroot jail: Yes Can su into: celladmin in cell server Execute as root: • /usr/sbin/xm • /usr/sbin/xentop • /usr/sbin/virsh Cell Server Privileges: celladmin Network Privileges: Can SSH into all hosts, cell servers, and Control Plane Servers. The user name is the same across all of these. List of executable commands:

- Control Plane Server (Alias): These commands can be run directly from the Bash prompt.
 - systemctl
 - reboot
 - ifconfig
 - lsof
 - docker
 - ipmitool
 - dbmcli
 - traceroute
 - tcptraceroute
 - journalctl
 - exacloud
 - du
 - imageinfo
 - imagehistory
 - arping
 - curl
 - tcpdump
 - crontab
 - sundiag.sh
 - sosreport
 - ethtool
- **Cell server (Alias):** These commands can be run directly from the Bash prompt.
 - cellcli all commands
 - lspci
 - imageinfo
 - imagehistory
 - ethtool
 - sosreport
 - reboot
 - sundiag.sh
 - ipmitool



- ipmitool_interactive (same as ipmitool, can be used when tty is required)
- **Host (Alias):** These commands can be run directly from the Bash prompt.
 - dbmcli all commands
 - sundiag.sh
 - virsh all options
 - xm all options
 - virsh_interactive all options (same as virsh, can be used when tty is required)
 - xm_interactive all options (same as xm, can be used when tty is required)
 - xentop all options
 - vm_maker all options
 - docker
 - docker_interactive (same as docker, can be used when tty is required)
 - podman
 - podman_interactive (same as podman, can be used when tty is required)
 - imageinfo
 - imagehistory
 - ethtool
 - sosreport
 - ipmitool
 - ipmitool_interactive (same as ipmitool, can be used when tty is required)
 - ops_console.sh

Directories and files with explicit Read and Write access:

- Control Plane Server:
 - Read and Write: /u01/
 - Read-Only:
 - /var/log/
 - /opt/oci/exacc/exacloud/log/
 - /opt/oracle.cellos/



- /usr/local/nessus/results/
- /opt/nessus/var/nessus/logs/
- Special Operator Access Control commands: Cage commands to view or modify (read, read/write) files or directories mentioned above.
 - sudols
 - sudocp
 - sudocat
 - sudotail
 - sudohead
 - sudovi
 - sudorm
- Host:
 - Read and Write: None
 - Read-Only: /var/log/
 - Special Operator Access Control Commands: Cage commands to view or modify (read, read/write) files or directories mentioned above.
 - sudols
 - sudocp
 - sudocat
 - sudotail
 - sudohead

The following directories are mapped in a read-write mode for the tools to run; however, Oracle operators are not granted direct access to them.

- /var
- /opt/oracle
- /home/dbmadmin
- Cell server:
 - Read and Write: None
 - Read Only: /var/log/
 - Special Operator Access Control commands: Cage commands to view or modify (read, read/write) files or directories mentioned above.
 - sudols



sudocp

sudocat

sudotail

sudohead

The following directories are mapped in a read-write mode for the tools to run; however, Oracle operators are not granted direct access to them.

/var

/opt/oracle

/home/celladmin/

/usr/sbin/xm

/usr/sbin/xentop

/usr/sbin/virsh

Exadata Storage Server Privileges: celladmin

Network Privileges: Can SSH into all Exadata Database Server Infrastructure, Exadata Storage Servers and Control Plane Servers. The user name is same across all of these.

OpCtl Action: Full System Access

Full System Access,³⁸ which is identified as INFRA_FULL is necessary to diagnose and resolve issues within the core Oracle Linux operating system, Oracle Linux kernel code, and hardware/firmware issues. Full System Access action is also used when full access of the ExaC@C infrastructure is required, such as access to power distribution units (PDU) and Integrated Lights Out Management (ILOM) console. Access is always limited to non-customer VM layers. Full access means the root privileges on every operating system instance in the ExaC@C system, other than the customer VM. Customers should expect INFRA_FULL access requests for diagnostics related to driver software and hardware devices, as well as for resolution of issues related to driver software and hardware devices. INFRA_FULL access is also required to restart or perform diagnostics and maintenance on infrastructure components that fail to boot.

³⁸ https://docs.oracle.com/en/cloud/paas/operator-access-control/exops/overview-of-operator-access-control.html#GUID-65E3E007-1F3D-4871-BDFB-20C876DE1C17



Table 5 details the chroot jail configuration that governs access and privileges of the temporary account.

Note:

- Full System Access Action poses availability and data exposure risks, which can be persistent. The action also provides ability to bar export of audit logs from the system.
- Oracle audit logging via OCI Bastion servers provides a compensating control to mitigate risk of audit log tampering on the ExaC@C infrastructure



Table 5: Full System Access Privileges

ACTION NAME	ACTION IDENTIFIER	OPERATOR PRIVILEGES
Full System	INFRA_FULL	Linux User Privilege: Non-root
Access		Can su to root: yes
		chroot jail: No
		Directories Readable: All
		Files Readable: All
		Directories Writeable: All
		Files Writeable: All
		List of commands executable: All
		Can su into: root through sudo
		sudo user + command list: No restriction
		Cell server privileges: root and celladmin
		Network Privileges : Can SSH into all hosts, cell servers, and Control Plane Servers. The user name is the same across all of these. Also, connect to root directly on the host, cell server to using exassh

Detective Controls

OpCtl provides operator command and keystroke logging via the Oracle Linux (OL) audit service running on the infrastructure components. OpCtl also provides hypervisor logs independent of Oracle operator access. The information from the OL audit service is available to the customer via 2 interfaces:

- OCI Logging Service
- Direct send of audit logs in syslog format to customer-supplied IP address or hostname of a customer-controlled syslog server³⁹; this is useful for the transmission of the audit logs to a customer Security Information Event Management (SIEM) system

In addition, customers may use the OCI console or API to generate and download a human-readable HTML formatted file containing the Oracle Linux audit records for a specific OpCtl Access Reugest.

OL audit service content is typically available in the OCI Logging Service within 30 seconds of command execution.

The OCI Logging Service⁴⁰ can be integrated with the OCI Streaming Service⁴¹ to send OpCtl Audit Log information to arbitrary endpoints supported by the OCI Streaming Service.

⁴¹ https://docs.oracle.com/en-us/iaas/Content/Streaming/Concepts/streamingoverview.htm



³⁹ https://docs.oracle.com/en/cloud/paas/operator-access-control/exops/overview-of-operator-access-control.html#GUID-6526ADE1-C664-4600-A62B-5993EA25134E

⁴⁰ https://docs.oracle.com/en-us/iaas/Content/Logging/Concepts/loggingoverview.htm.

Oracle publishes tutorials on how to stream OCI Logs to Splunk^{42,43} to help customers implement logging to Splunk more quickly.

The Control Plane Server connects with the Syslog server, and delivers all audit logs over secure TCP only. OpCtl does not support UDP connections to Syslog servers.

Responsive Controls

Customers may use OpCtl interfaces to revoke Cloud Ops access for a specific access request if the customer suspects unauthorized actions. Customers are encouraged to file a security Support Request (SR) whenever unauthorized actions are suspected. When access is revoked, OpCtl software performs the following:

- Identify and terminate all shells started by the operator
- Identity and terminate all processes started by the operator, and any child processes started by any process started by the operator
- Terminate the TCP connection used by the ssh session
- Remove the temporary account used by the operator from all infrastructure components

Following the customer action to revoke access there is no credential for the Cloud Ops staff to perform additional work, and the work the Cloud Ops staff was executing will be terminated. Consequently, if the work the cloud ops staff was performing was necessary to prevent an outage or to maintain service quality, then a service outage, service quality degradation, or an incomplete service maintenance operation (such as cleaning up a near full file system) could happen.

Concept of Operations

OpCtl is a shared responsibility model that requires customers and Oracle to work together to request, approve, and monitor access. The intent of this section is to provide customer staff chartered with planning process and technology updates necessary to integrate customer approval processes with OpCtl technology. Oracle publishes important operational flow details in Process Flow for Operator Access Control (OpCtl) (Doc ID 2788316.2).⁴⁴

Operational Flow Block Diagram

Figure 3 depicts the OpCtl Operational flow. Oracle staff actions and Oracle internal interfaces are indicated in red. Customer administrative staff actions and customer OCI interfaces are indicated in gray. Customer security staff actions and interfaces are indicated in green. Customers may delegate customer staff responsibilities beyond what is shown within the diagram via the OCI Identity and Access Management (IAM) framework and interfaces.

⁴⁴ https://support.oracle.com/epmos/faces/DocumentDisplay?id=2788316.2





⁴² https://docs.oracle.com/en/solutions/logs-stream-splunk/index.html#GUID-8D87CAA4-CD41-4E90-A333-5B04E23DBFAA

⁴³ https://blogs.oracle.com/cloud-infrastructure/announcing-the-oracle-cloud-infrastructure-logging-plugin-for-splunk

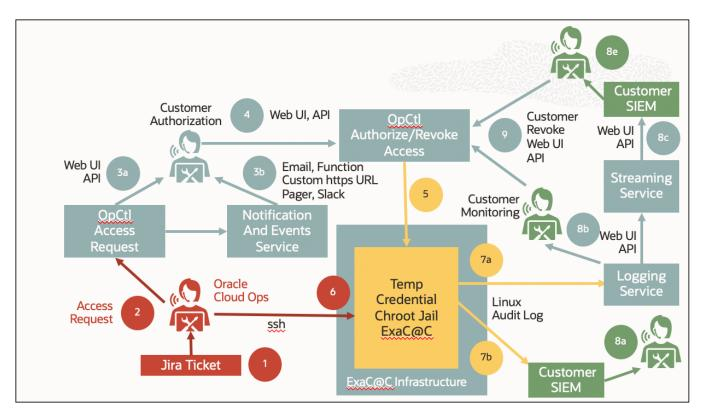


Figure 3: OpCtl Operational Flow

The process for requesting access, granting access, monitoring access, and revoking access is as follows

- 1) Oracle internal process, such as event processing on the ExaC@C infrastructure or proactive system maintenance, create a Jira ticket for a Cloud Ops staff to perform a task on a specific ExaC@C infrastructure, identified by OCID
- 2) The Oracle Cloud Ops staff assigned to the Jira ticket creates an OpCtl Access request for a specific profile (chroot jail configuration) using FIPS 140-2 hardware MFA device (Yubikey); the access request is attributed to an identifiable Oracle person and the public key associated with the private key of the Cloud Ops staff making the access request is recorded by the OpCtl service software
- 3) The customer receives the access request
 - 3a) the customer can see the access request from the OpCtl interfaces (web UI, OCI CLI, REST API) in OCI
 - 3b) the customer can be notified of the access request via OCI notification service; access request notification can be integrated into customer systems that are compatible with the OCI API
- 4) Customer grants access via OpCtl interfaces, including the web UI, OCI CLI, and REST API; access grant can be integrated into customer systems compatible with OCI API interfaces
- 5) OpCtl software orchestrates the deployment of a temporary named user account in the specified chroot jail on the ExaC@C infrastructure identified by the requested OCID; access to the temporary named user account is controlled by seeding the ~/.ssh/authorized_keys file of the temporary account with the public key associated with the private keys used to create the access request; the choot jail prevents tampering with the ~/.ssh/authorized_keys file
- 6) Oracle cloud ops staff accesses the temporary ExaC@C infrastructure via ssh; authentication is performed via FIPS 140-2 compliant hardware MFA and authorization to connect is granted to the private key associated with the initial access request
- 7) The Linux auditing services record and publish commands and keystrokes entered by Oracle Cloud Ops

- 7a) the audit log is available via the OCI Logging service
- 7b) direct send in syslog format from the Control Plane Server (CPS) to customer SIEM in syslog format
- 8) Customers monitor cloud ops actions from
 - 8a) their local SIEM receiving audit information from the CPS
 - 8b) OCI Logging Services
 - 8c) OCI streaming service
 - 8e) any other customer SIEM integrated with the OCI streaming service

Customers can revoke access any time via OpCtl interfaces, such as web UI and REST API, as described in the Responsive Controls section if this document.

Access Approval Policies

An OpCtl Policy has 2 approval settings for each OpCtl Action:

- Pre-approved
- **Explicit approval**

When a policy is configured to pre-approve access to perform an OpCtl Action, the OpCtl software will automatically generate the temporary credential and deploy the chroot jail when Oracle Cloud Ops submits and access request to the customer. For pre-approved access, there is no change to the preventive (chroot jail), detective (logging), or responsive controls (revoking/terminating access) compared to explicit approval. Pre-approval is ideal to reduce management effort and improve service quality and availability when the business and security risks of pre-approving access to the specific chroot jail are small compared to the value of reduced management effort and service quality.

When a policy is not configured to pre-approve access to perform an OpCtl Action, then a customer must access an OCI interface to explicitly approve the access request to generate the temporary credential and deploy the chroot jail. There is no change to the preventive (chroot jail), detective, or responsive controls compared to pre-approved access. Explicit approval is ideal to reduce the risk of system access at a time when business or security reasons cannot permit system access. Explicit approval requires customers to grant access to systems in a timely manner⁴⁵, and failure to grant access to systems in a timely manner can lead to service outages and reduced service quality.

OpCtl permits customers to selectively pre-approve specific OpCtl Actions to balance the risk of the OpCtl Action with the benefit of the OpCtl Action, and to select specific time windows during which different OpCtl Actions are preapproved or explicitly approved so that customers can balance service quality and availability with access control requirements. Preapproval policies for OpCtl can be changed by the customer at any time.

OpCtl provides interfaces to approve access immediately or to approve access at a future time so that access can be granted in a planned maintenance window.

OpCtl Access Requests include a customer interface to communicate with the Cloud Ops staff for the purposes of clarifying the reason for an Access Request or the potential risks associated with the Access Requests. This information is memorialized as a data element of the Access Request for the purposes of future reference and audit.

Customer Interfaces

OpCtl may be configured and managed via the OCI Console (web UI) or OCI APIs. The OCI Console is a simple, intuitive interface to permit a person to easily interact with the OpCtl service to configure policies, apply policies to infrastructure, and grant, monitor and revoke access. OCI Console documentation is published at https://docs.oracle.com/en-us/iaas/Content/GSG/Concepts/console.htm. The OCI API interfaces provide



A 15-minute response time is sufficient for practical use cases; longer response times may lead to service outages or reduceitons in service quality

³³ Business / Technical Brief / Oracle Operator Access Control for Exadata Cloud@Customer / Version 3.07 Copyright © 2024, Oracle and/or its affiliates / Public

programmatic access to the same functionality as the OCI Console, and may be used by customers to integrate OpCtl management into any customer systems and processes that interoperate with OCI API interfaces, such as ticketing and change management systems.

OCI API requests must be signed. The OCI Developer Tools⁴⁶ documentation describes how to integrate with the OCI API framework. The Oracle A-Team publishes a useful example of API signing⁴⁷ and Postman integration examples.48,49

Customer Notification

OpCtl access requests are published to customers in OpCtl interfaces. Customers may access these interfaces via the OCI Console and OCI API interfaces at any time to learn if they have a pending access request to grant. Customers planning to poll the OpCtl interfaces for access requests should ensure to execute frequent polling (<5 minutes) when policies are configured with explicit approval to avoid delayed processing of access requests and the risk of service outage or service quality reduction.

Customers may opt for push notifications via the OCI Events Service and OCI Notification Service. Customers can configure the OCI Events Service to publish the following OpCtl events:

- Access Request Approve
- Access Request Auto Approve
- Access Request Create
- Access Request Close
- Access Request Expire
- Access Request Extend
- Access Request Reject
- Access Request Revoke
- Access Request Shared Operator Create
- Assign Operator Control Create
- Assign Operator Control Delete
- Assign Operator Control Update
- Operator Login
- Operator Logout
- Operator Control Create
- Operator Control Delete
- Operator Control Update

⁴⁹ https://www.ateam-oracle.com/post/invoking-oci-application-performance-monitoring-rest-apis-usingpostman



⁴⁶ https://docs.oracle.com/en-us/iaas/Content/API/Concepts/devtoolslanding.htm

⁴⁷ https://www.ateam-oracle.com/post/oracle-cloud-infrastructure-oci-rest-call-walkthrough-with-curl

⁴⁸https://www.oracle.com/webfolder/technetwork/tutorials/obe/cloud/idcs/idcs rest postman obe/rest pos tman.html

Customers may push any combination of these events to the Notifications service for processing purposes⁵⁰.

The OCI Notifications Service⁵¹ permits customers to subscribe to event notifications in the following formats:

- Email
- Function
- HTTPs (custom URL)
- Pager duty
- Slack
- SMS

OCI Notificiations can be integrated into change management systems. For example, OCI Functions can be used as subscriptions to OCI Notifications to integrate with ServiceNow⁵² and a custom URL subscription to an OCI Notification can be integrated with ServiceNow⁵³.

The OpCtl createaccessrequest event includes an attribute for "Approval Required" for the purposes of customers sending notifications to their staff differently for preapproved access compared to cases where explicit customer approval is required. This attribute can be added to the event notification logic to optimize operations.

Customer Test and Validation of OpCtl Service Integration

Timely customer response to approve Oracle Access Requests is necessary to maintain the SLA of the governed service. Customers may integrate OpCtl Access Request processing into their existing processes and systems via OCI interfaces, and such integration may require testing to ensure successful operation. To accomplish testing requires 4 steps:

- Customer notifies Oracle Cloud Ops to create an Access Request
- Oracle Cloud Ops raises an Access Request
- Customer approves the Access Request
- Oracle Cloud Ops processes the Access Request

To initiate a Cloud Ops OpCtl test, a customer can open a Service Request (SR) to notify Oracle Cloud Ops to perform a standard Access Request test as described in the SR. Oracle Cloud Ops will make a best-effort response to perform the Access Request test so that customers can validate Access Request processing integration into their systems.

The standard Access Request tests will perform a predefined set of commands so that customers can validate OpCtl logging functionality and further integration of OpCtl audit logs into other services.

Prior to requesting an Access Request test, customers need the following:

- ExaC@C infrastructure OCID
- Selection of which Access Request test to perform as a select of one of the following tests: diagnostics, maintenance with restart, maintenance with VM/data access, or full access

⁵³ https://docs.servicenow.com/bundle/rome-it-operations-management/page/product/event-management/task/oracle-cloud-events-integration.html



⁵⁰ https://docs.oracle.com/en-us/iaas/Content/Events/Concepts/eventsoverview.htm

⁵¹ https://docs.oracle.com/en-us/iaas/Content/Notification/Concepts/notificationoverview.htm

⁵² https://www.ateam-oracle.com/post/a-simple-guide-to-managing-oci-alarms-in-servicenow

The process to perform an Access Request test is as follows:

- 1. Log into My Oracle Support (MOS) and select "Create Technical SR"
- 2. Enter useful metadata in "Problem Summary", "Problem Description"
- 3. Under "Where is the Problem?" select the "Cloud" Tab
- 4. In the "Service Type" field enter "Gen 2 Exadata Cloud at Customer"
- 5. For "Problem Type" select "Infrastructure (Dom0)" then select "Operator Access Control Test (Limited Availability)"
- 6. Select severity level 2⁵⁴
- 7. Click "Next"
- 8. Provide your target OCID in the OCID field (can be easily copied and pasted from web)
- 9. Click the radio button for the desired test (Diagnostics Access is sufficient for most integration test work)
- 10. Submit the request
- 11. Approve OpCtl Access Request
- 12. Monitor Access Request logs (optional)
- 13. Verify completion of Access Request test
- 14. Close SR

Oracle Cloud Ops Staffing Updates

There are 3 use cases that may lead to a change in the identity of the Oracle Cloud Ops staff permitted to use the temporary account associated with a Cloud Ops access request

- Customer response time to approve the OpCtl Access Request exceeded the working shift hours of the Cloud Ops staff that issued the request
- The work indicated in the Access Request took longer than the remaining time in the Cloud Ops person's shift, and to complete the work the work request was assigned to a new Cloud Ops person
- An additional specialist was required to resolve the issue

The technical process to perform the staff change is the same in all 3 cases, and is described as follows:

- The new Cloud Ops person issues an "Add Shared Operator Create" request that is authenticated with their hardware Yubikey
- The OpCtl software issues an "Add Shared Operator Create" event in the customer's tenancy to alert the customer of the change
- The OpCtl software deploys an additional and unique temporary account that is bound by the same rules as the
 original access request (same chroot jail and same time bound access) with authentication via the new Cloud
 Ops person's hardware Yubikey
- The new OpCtl person authenticates to the new temporary credential and processes the work request

Each command and keystroke executed by any login to the temporary credential deployed by OpCtl is timestamped and can be correlated with which specific Yubikey that was used to authenticate to the temporary credential so that Oracle can always provide the unique person associated with the entry of any command on the ExaC@C

⁵⁴ A severity 2 service request automatically pages Cloud Ops on-call staff to notify them of the action, and this provides timely response from Oracle for customer validation of OpCtl integration; if a severity 3-5 service request is opened, then the Access Request test will receive a longer response time



infrastructure. If a customer revokes the access request, then all of the credentials related to the access request are revoked.

Exadata Infrastructure Software Updates

ExaC@C infrastructure updates are automated processes that are scheduled by the customer to run in specific maintenance windows. The customer control of the maintenance window is available via OCI interfaces and executed via customer controlled OCI IAM credentials. To ensure service quality during an ExaC@C infrastructure update, ExaC@C customers using OpCtl should pre-approve all system access profiles (diagnostics, maintenance update, hypervisor, and full) during customer approved maintenance windows to permit Oracle Cloud Ops staff immediate access to resolve any unexpected issue or failure that is discovered during the software update process. Following the maintenance window pre-approved access is revoked and the customer's previously applied access control is reinstated.

Exception Workflows

The OpCtl service provides process and technical controls to permit exception workflows execution in several important use cases. These use cases include:

- Cloud Ops staffing updates that require a new Oracle Cloud Ops staff to access the infrastructure to continue or complete work processing
- Cloud Ops staff access to the customer VM when work processing requires this access
- Recovery from OpCtl software failure or remote access failure

This section calls out the processing mechanics for these exception cases so that customers can prepare any required compensating controls.

Oracle Access to Customer VM

There are exceptions in the ExaC@C service cases where a failure in the customer VM requires Oracle staff access to resolve the issue. The process and technical controls that govern how Oracle staff can access the customer VM depend on if the customer VM can be accessed by the customer, or if the customer VM is not accessible by the customer.

Customer can log into the customer VM

If the customer VM is accessible by the customer, then OpCtl is not used to permit Oracle staff access to the customer VM. Instead, customer staff are required to access the customer VM using customer credentials, and then customer staff can share access to the customer VM using shared-screen technology (e.g., zoom, webex, skype, etc.). The process is as follows:

- Customer opens a Service Request (SR) indicating the failure
- Customer or Oracle opens a shared session and indicates session information in the SR
- Oracle and customer staff access shared session information from the SR
- Customer accesses the customer VM using customer credentials
- Customer either enters commands to resolve the issue as instructed by Oracle staff, or customer permits the Oracle staff to control the keyboard entry for the VM session
- Customer updates the SR with diagnostics information
- Oracle staff update the SR with resolution information



Customer cannot log into the customer VM

If the customer cannot access the customer VM, then OpCtl is used to permit Oracle staff to access the customer VM from the infrastructure. This access is controlled by the SR process and the customer granting the use of a full-access OpCtl chroot jail for the purposes of resolving the issue. The process is as follows:

- Customer opens a Service Request (SR) with the following language:
 - SR Title:
 - SR granting Oracle explicit permission to access a Guest VM of ExaCC with VM Name <insert VM Name
 as listed under the DB Server detail page→ Resources→ Virtual Machines>
 - SR Content:
 - We are opening this SR to grant explicit permission to Oracle to access our Guest VM in order for support to help resolve the issue described in SR# 1-xxxxxxxx. We acknowledge that by providing this permission, we understand that Oracle will have access to all files and memory that are part of the Guest VM. In addition, we also agree that the customer security team has authorized Oracle to have access to the customer Guest VM in order to resolve the issue described in the above SR.
 - DB Server OCID: <insert OCID of DB Server hosting the VM here>
 - VM Name: <insert VM Name as listed under the DB Server detail page→ Resources→ Virtual Machines>
- If a customer requires Oracle to offer a shared screen to permit direct customer supervision of the Oracle cloud ops access, the customer opens a Service Request (SR) with the following language
 - SR Title:
 - SR granting Oracle explicit permission to access a Guest VM of ExaCC with VM Name <insert VM Name as listed under the DB Server detail page→ Resources→ Virtual Machines>
 - SR Content:
 - We are opening this SR to grant explicit permission to Oracle to access our Guest VM in a shared screen session in order for support to help resolve the issue described in SR# 1-xxxxxxxx. We acknowledge that by providing this permission, we understand that Oracle will have access to all files and memory that are part of the Guest VM. This permission to access our VM is contingent on our representative being able to monitor in real-time via a screen-sharing session all activities performed by Oracle. In addition, we also agree that the customer security team has authorized Oracle to have access to the customer Guest VM via this shared screen session in order to resolve the issue described in the above SR.
 - DB Server OCID: <insert OCID of DB Server hosting the VM here>
 - VM Name: <insert VM Name as listed under the DB Server detail page→ Resources→ Virtual Machines>Oracle opens an OpCtl a hypervisor or full Access Request request against target infrastructure
- Customer grants access request
- Oracle or customer will open a shared session and provide shared session information in the SR if required
- Oracle will use OpCtl to access the components required to resolve the issue

Recovery from OpCtl Software Failure

The OpCtl service is implemented in a highly available (HA) delivery model that protects against any single hardware component failure. To ensure customers have complete control over all remote access, the OpCtl software does not provide Oracle an alternate human remote access method to mitigate against failure of the OpCtl software (e.g.,



access request processing, chroot jail deployment). If the OpCtl software fails and requires human shell access to resolve the issue, then the process for the customer to provide access to permit Oracle to recover from an OpCtl software failure is as follows:

- Oracle contacts the customer via the customer's specified contact method and indicates the issue to the customer
- Oracle staff travel to the location of the physical equipment
- Customer appointed staff escorts Oracle staff to the physical equipment
- Oracle staff accesses physical equipment and perform analysis and recovery

After OpCtl functionality is restored then subsequent access to perform any further remediation is executed through the OpCtl service.

Security Incident Reporting and Communication

In the event of a security incident, Oracle will comply with applicable laws and Oracle Global Security policies related to incident response and management⁵⁵. Customers should report suspected unauthorized access or actions via the Oracle Service Request (SR) process by opening a My Oracle Support (MOS) Security Service Request (SR) and indicating the details of the suspected unauthorized access or actions.

⁵⁵ https://www.oracle.com/corporate/security-practices/corporate/security-incident-response.html



Summary

The OpCtl service can help customers to meet policy and regulatory requirements regarding Oracle staff access to infrastructure components, and tightly couples Oracle Cloud Ops support with customer technology change management and security staff. The preventive, detective, and responsive controls provide customers with OCI interfaces to manage and govern Oracle staff access, and to help integrate control of Oracle staff access control into customer change management and SIEM systems. A consequence of customer control of Oracle staff access is that customers must grant access to Oracle access requests in a timely manner, so customers can either pre-approve access requests, or plan to integrate OpCtl Access Request processing with their existing 24x7 on-call support systems to ensure ExaC@C service availability and quality.

Connect with us

Call +1.800.ORACLE1 or visit oracle.com. Outside North America, find your local office at: oracle.com/contact.



blogs.oracle.com



facebook.com/oracle



twitter.com/oracle

Copyright © 2024, Oracle and/or its affiliates, All rights reserved. This document is provided for information purposes only, and the contents hereof are subject to change without notice. This document is not warranted to be error-free, nor subject to any other warranties or conditions, whether expressed orally or implied in law, including implied warranties and conditions of merchantability or fitness for a particular purpose. We specifically disclaim any liability with respect to this document, and no contractual obligations are formed either directly or indirectly by this document. This document may not be reproduced or transmitted in any form or by any means, electronic or mechanical, for any purpose, without our prior written permission.

This device has not been authorized as required by the rules of the Federal Communications Commission. This device is not, and may not be, offered for sale or lease, or sold or leased, until authorization is obtained.

Oracle and Java are registered trademarks of Oracle and/or its affiliates. Other names may be trademarks of their respective owners

Intel and Intel Xeon are trademarks or registered trademarks of Intel Corporation. All SPARC trademarks are used under license and are trademarks or registered trademarks of SPARC International, Inc. AMD, Opteron, the AMD logo, and the AMD Opteron logo are trademarks or registered trademarks of Advanced Micro Devices. UNIX is a registered trademark of The Open Group. 0120

Disclaimer: If you are unsure whether your data sheet needs a disclaimer, read the revenue recognition policy. If you have further questions about your content and the disclaimer requirements, e-mail REVREC US@oracle.com.

